

INSTALLATION GUIDE FOR OSTA1720BRG and OSTC1720EK



SAFETY INFORMATION

Released Date: 2024-09-10

Please read and understand this entire manual before attempting to assemble, install or operate the product.

WARNING

 RISK OF ELECTRIC SHOCK - Before beginning installation, turn off electricity at the circuit breaker box or the main fuse box.

CAUTION

- For your safety, read instructions completely before beginning installation.
- If in doubt about electrical installation, consult a licensed electrician.

TOOLS REQUIRED











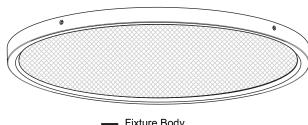
Rating	120Vac, 60Hz	
	Model No.	Wattage
	OSTC1720EK	28W
	OSTA1720BRG	28W

CARE AND MAINTENANCE

 Wipe clean using soft, dry cloth or static duster. Always avoid using harsh chemicals and abrasives to clean fixture as they may damage the finish.

If you need further assistance call Quoizel Customer Care at 1-800-645-3184 (9:00am - 5:00pm EST), or visit us on-line at www.quoizel.com.

PACKAGE CONTENTS



A x 1

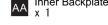
MOUNTING HARDWARE

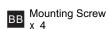












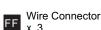






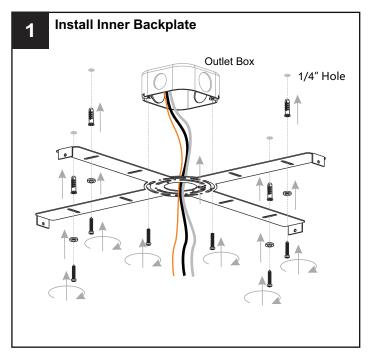


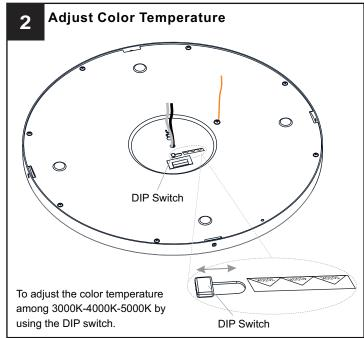


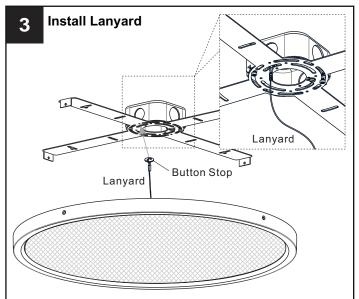


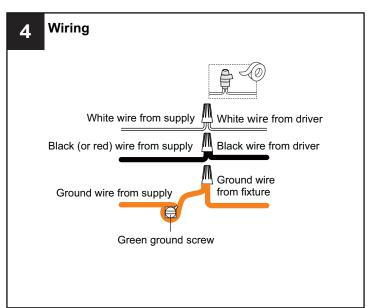


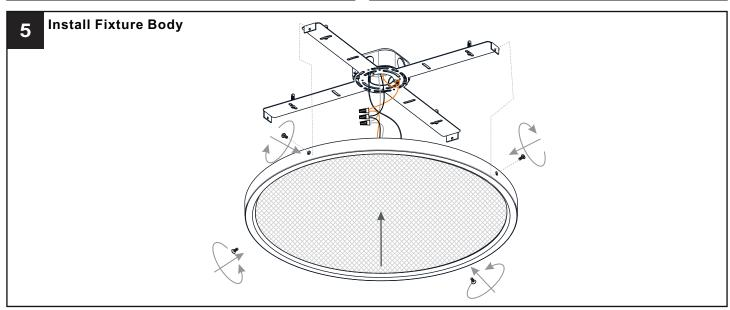
GG V 2











Your installation is now complete! Restore electricity and save this sheet for future reference.